

X757/76/02

Physics Section 1 — Questions

TUESDAY, 24 MAY 9:00 AM – 11:30 AM

Instructions for the completion of Section 1 are given on *Page 02* of your question and answer booklet X757/76/01.

Record your answers on the answer grid on Page 03 of your question and answer booklet.

Reference may be made to the Data Sheet on *Page 02* of this booklet and to the Relationships Sheet X757/76/11.

Before leaving the examination room you must give your question and answer booklet to the Invigilator; if you do not, you may lose all the marks for this paper.





DATA SHEET

COMMON PHYSICAL QUANTITIES

Quantity	Symbol	Value	Quantity	Symbol	Value
Speed of light in vacuum	С	$3.00 \times 10^8 \mathrm{ms^{-1}}$	Planck's constant	h	$6\cdot63\times10^{-34}\mathrm{J}\mathrm{s}$
Magnitude of the charge on an electron	e	1.60 × 10 ^{−19} C	Mass of electron	$m_{ m e}$	9·11 × 10 ⁻³¹ kg
Universal Constant of Gravitation	G	$6.67 \times 10^{-11} \mathrm{m}^3 \mathrm{kg}^{-1} \mathrm{s}^{-2}$	Mass of neutron	$m_{ m n}$	$1.675 \times 10^{-27} \mathrm{kg}$
Gravitational acceleration on Earth	g	9·8 m s ⁻²	Mass of proton	$m_{ m p}$	1·673 × 10 ⁻²⁷ kg
Hubble's constant	H_0	$2.3 \times 10^{-18} \mathrm{s}^{-1}$			

REFRACTIVE INDICES

The refractive indices refer to sodium light of wavelength 589 nm and to substances at a temperature of 273 K.

Substance	Refractive index	Substance	Refractive index
Diamond	2.42	Water	1.33
Crown glass	1.50	Air	1.00

SPECTRAL LINES

Element	Wavelength/nm	Colour	Element	Wavelength/nm	Colour
Hydrogen	656	Red	Cadmium	644	Red
	486	Blue-green		509	Green
	434	Blue-violet		480	Blue
	410 397	Violet Ultraviolet		Lasers	
	389	Ultraviolet	Element	Wavelength/nm	Colour
Sodium	589	Yellow	Carbon dioxide	9550 7 10590 3	Infrared
			Helium-neon	633	Red

PROPERTIES OF SELECTED MATERIALS

Substance	Density/kg m ⁻³	Melting Point/K	Boiling Point/K
Aluminium	2.70×10^3	933	2623
Copper	8.96×10^{3}	1357	2853
Ice	9.20×10^{2}	273	
Sea Water	1.02×10^{3}	264	377
Water	1.00×10^{3}	273	373
Air	1.29		
Hydrogen	9·0 × 10 ⁻²	14	20

The gas densities refer to a temperature of 273 K and a pressure of $1\cdot01\times10^5$ Pa.

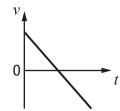
SECTION 1 — 20 marks

Attempt ALL questions

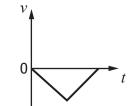
- 1. A car accelerates uniformly from rest. The car travels a distance of $60\,\text{m}$ in $6.0\,\text{s}$. The acceleration of the car is
 - $A \hspace{0.5cm} 0.83 \hspace{0.1cm} m\hspace{0.1cm} s^{-2}$
 - B $3.3 \,\mathrm{m \, s^{-2}}$
 - C $5.0 \,\mathrm{m\,s^{-2}}$
 - D $10 \,\mathrm{m\,s^{-2}}$
 - E $20 \,\mathrm{m \, s^{-2}}$.
- 2. A ball is thrown vertically upwards and falls back to Earth.

Neglecting air resistance, which velocity-time graph represents its motion?

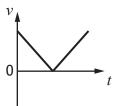
Α



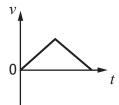
D



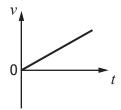
В



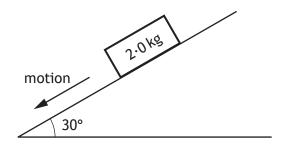
Ł



C

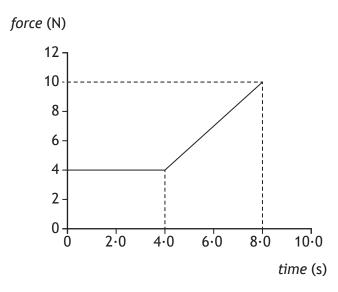


3. A block of wood slides with a constant velocity down a slope. The slope makes an angle of 30° with the horizontal as shown. The mass of the block is $2 \cdot 0$ kg.



The magnitude of the force of friction acting on the block is

- A 1.0 N
- B 1.7 N
- C 9.8 N
- D 17·0 N
- E 19.6 N.
- 4. The graph shows the force which acts on an object over a time interval of 8.0 seconds.



The momentum gained by the object during this 8⋅0 seconds is

- A 12 kg m s^{-1}
- B $32 \, \text{kg m s}^{-1}$
- C 44 kg m s^{-1}
- D 52 kg m s^{-1}
- E 72 kg m s^{-1} .

5. A planet orbits a star at a distance of $3 \cdot 0 \times 10^9 \, m$.

The star exerts a gravitational force of 1.6×10^{27} N on the planet.

The mass of the star is 6.0×10^{30} kg.

The mass of the planet is

- A $2.4 \times 10^{14} \text{kg}$
- B $1.2 \times 10^{16} \, \text{kg}$
- C $3.6 \times 10^{25} \,\mathrm{kg}$
- D $1.6 \times 10^{26} \, \text{kg}$
- E 2.4×10^{37} kg.
- **6.** A car horn emits a sound with a constant frequency of 405 Hz.

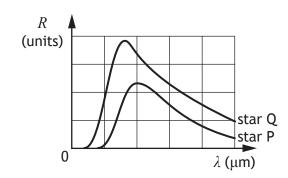
The car is travelling away from a student at $28 \cdot 0 \,\mathrm{m \, s^{-1}}$.

The speed of sound in air is $335 \,\mathrm{m \, s}^{-1}$.

The frequency of the sound from the horn heard by the student is

- A 371 Hz
- B 374 Hz
- C 405 Hz
- D 439 Hz
- E 442 Hz.

7. The graphs show how the radiation per unit surface area, R, varies with the wavelength, λ , of the emitted radiation for two stars, P and Q.



A student makes the following conclusions based on the information in the graph.

- I Star P is hotter than star Q.
- II Star P emits more radiation per unit surface area than star Q.
- III The peak intensity of the radiation from star Q is at a shorter wavelength than that from star P.

Which of these statements is/are correct?

- A I only
- B II only
- C III only
- D I and II only
- E II and III only
- 8. One type of hadron consists of two down quarks and one up quark.

The charge on a down quark is $-\frac{1}{3}$.

The charge on an up quark is $+\frac{2}{3}$.

Which row in the table shows the charge and type for this hadron?

	charge	type of hadron
Α	0	baryon
В	+1	baryon
С	-1	meson
D	0	meson
Е	+1	meson

- 9. A student makes the following statements about sub-nuclear particles.
 - I The force mediating particles are bosons.
 - II Gluons are the mediating particles of the strong force.
 - III Photons are the mediating particles of the electromagnetic force.

Which of these statements is/are correct?

- A I only
- B II only
- C I and II only
- D II and III only
- E I, II and III
- 10. The last two changes in a radioactive decay series are shown below.

A Bismuth nucleus emits a beta particle and its product, a Polonium nucleus, emits an alpha particle.

$$_{Q}^{P}Bi \xrightarrow{\beta}_{decay} _{S}^{R}Po \xrightarrow{\alpha}_{decay} _{82}^{208}Pb$$

Which numbers are represented by P, Q, R and S?

	Р	Q	R	S
Α	210	83	208	81
В	210	83	210	84
С	211	85	207	86
D	212	83	212	84
Е	212	85	212	84

11. The table below shows the threshold frequency of radiation for photoelectric emission for some metals.

Metal	Threshold frequency (Hz)
sodium	4·4 × 10 ¹⁴
potassium	5·4 × 10 ¹⁴
zinc	6·9 × 10 ¹⁴

Radiation of frequency $6 \cdot 3 \times 10^{14} \, \text{Hz}$ is incident on the surface of each of the metals.

Photoelectric emission occurs from

- A sodium only
- B zinc only
- C potassium only
- D sodium and potassium only
- E zinc and potassium only.

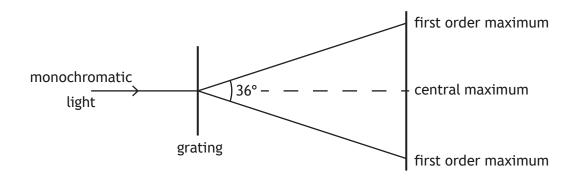
12. Radiation of frequency 9.00×10^{15} Hz is incident on a clean metal surface.

The maximum kinetic energy of a photoelectron ejected from this surface is $5.70 \times 10^{-18}\,\text{J}$.

The work function of the metal is

- A $2.67 \times 10^{-19} \, \text{J}$
- B $5.97 \times 10^{-18} \, \text{J}$
- C $1.17 \times 10^{-17} \text{ J}$
- D $2.07 \times 10^{-2} \, \text{J}$
- E $9.60 \times 10^{-1} \text{ J.}$

13. A ray of monochromatic light is incident on a grating as shown.



The wavelength of the light is 633 nm.

The separation of the slits on the grating is

A
$$1.96 \times 10^{-7} \,\mathrm{m}$$

B
$$1.08 \times 10^{-6} \,\mathrm{m}$$

C
$$2.05 \times 10^{-6} \, \text{m}$$

D
$$2.15 \times 10^{-6} \, \text{m}$$

E
$$4.10 \times 10^{-6}$$
 m.

14. Light travels from glass into air.

Which row in the table shows what happens to the speed, frequency and wavelength of the light as it travels from glass into air?

	Speed	Frequency	Wavelength
Α	decreases	stays constant	decreases
В	decreases	increases	stays constant
С	stays constant	increases	increases
D	increases	increases	stays constant
Е	increases	stays constant	increases

15. The irradiance of light from a point source is $32\,\mathrm{W}\,\mathrm{m}^{-2}$ at a distance of $4\cdot0\,\mathrm{m}$ from the source.

The irradiance of the light at a distance of 16 m from the source is

A
$$0.125 \,\mathrm{W}\,\mathrm{m}^{-2}$$

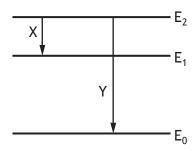
B
$$0.50 \,\mathrm{W}\,\mathrm{m}^{-2}$$

C
$$2.0 \,\mathrm{W}\,\mathrm{m}^{-2}$$

D
$$8 \cdot 0 \text{ W m}^{-2}$$

E
$$128 \,\mathrm{W}\,\mathrm{m}^{-2}$$
.

16. Part of the energy level diagram for an atom is shown



X and Y represent two possible electron transitions.

A student makes the following statements about transitions X and Y.

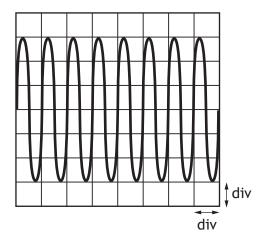
- I Transition Y produces photons of higher frequency than transition X
- II Transition X produces photons of longer wavelength than transition Y
- III When an electron is in the energy level E_0 , the atom is ionised.

Which of the statements is/are correct?

- A I only
- B I and II only
- C I and III only
- D II and III only
- E I, II and III

17. The output of a signal generator is connected to the input of an oscilloscope.

The trace produced on the screen of the oscilloscope is shown.



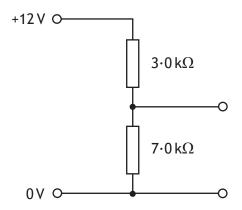
The timebase control of the oscilloscope is set at 2 ms/div.

The Y-gain control of the oscilloscope is set at 4 mV/div.

Which row in the table shows the frequency and peak voltage of the output of the signal generator?

	frequency (Hz)	peak voltage (mV)
Α	0.5	12
В	0.5	6
С	250	6
D	500	12
Е	500	24

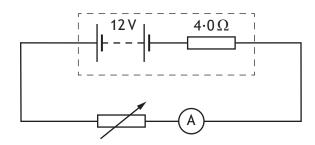
18. A potential divider circuit is set up as shown.



The potential difference across the $7{\cdot}0\,\text{k}\Omega$ resistor is

- A 3.6 V
- B 4.0 V
- C 5.1 V
- D 8.4V
- E 9.0 V.

19. A circuit is set up as shown.



The resistance of the variable resistor is increased and corresponding readings on the ammeter are recorded.

Resistance (Ω)	2.0	4.0	6.0	8.0
Current (A)	2.0	1.5	1.2	1.0

These results show that as the resistance of the variable resistor increases the power dissipated in the variable resistor

- A increases
- B decreases
- C remains constant
- D decreases and then increases
- E increases and then decreases.

20. A 20 μ F capacitor is connected to a 12 V d.c. supply.

The maximum charge stored on the capacitor is

- A 1.4×10^{-3} C
- B 2.4×10^{-4} C
- C 1.2×10^{-4} C
- D 1.7×10^{-6} C
- E 6.0×10^{-7} C.

[END OF SECTION 1. NOW ATTEMPT THE QUESTIONS IN SECTION 2 OF YOUR QUESTION AND ANSWER BOOKLET]

[BLANK PAGE] DO NOT WRITE ON THIS PAGE

[BLANK PAGE] DO NOT WRITE ON THIS PAGE

[BLANK PAGE] DO NOT WRITE ON THIS PAGE

Qualifications Mark 2016				Mark
--------------------------	--	--	--	------

TUESDAY, 24 MAY 9:00 AM – 11:30 AM



Fill in these boxes a	and read what is	printed	below.							
Full name of centre				Town						
Forename(s)		Surna	ıme				Num	ber o	of sea	at
Date of birth										
Day	Month Ye	ar	Scottish ca	ndidate n	umbei	r				

Total marks — 130

SECTION 1 — 20 marks

Attempt ALL questions.

Instructions for the completion of Section 1 are given on Page 02.

SECTION 2 — 110 marks

Attempt ALL questions.


Reference may be made to the Data Sheet on *Page 02* of the question paper X757/76/02 and to the Relationships Sheet X757/76/11.

Care should be taken to give an appropriate number of significant figures in the final answers to calculations.

Write your answers clearly in the spaces provided in this booklet. Additional space for answers and rough work is provided at the end of this booklet. If you use this space you must clearly identify the question number you are attempting. Any rough work must be written in this booklet. You should score through your rough work when you have written your final copy.

Use blue or black ink.

Before leaving the examination room you must give this booklet to the Invigilator; if you do not, you may lose all the marks for this paper.



The questions for Section 1 are contained in the question paper X757/76/02.

Read these and record your answers on the answer grid on *Page 03* opposite.

Use blue or black ink. Do NOT use gel pens or pencil.

- 1. The answer to each question is **either** A, B, C, D or E. Decide what your answer is, then fill in the appropriate bubble (see sample question below).
- 2. There is **only one correct** answer to each question.
- 3. Any rough work must be written in the additional space for answers and rough work at the end of this booklet.

Sample Question

The energy unit measured by the electricity meter in your home is the:

- A ampere
- B kilowatt-hour
- C watt
- D coulomb
- E volt.

The correct answer is ${\bf B}$ — kilowatt-hour. The answer ${\bf B}$ bubble has been clearly filled in (see below).



Changing an answer

If you decide to change your answer, cancel your first answer by putting a cross through it (see below) and fill in the answer you want. The answer below has been changed to **D**.



If you then decide to change back to an answer you have already scored out, put a tick (\checkmark) to the right of the answer you want, as shown below:





	Α	В	С	D	E
1	0	0	0	0	0
2	0	0	0	0	0
3	0	0	0	0	0
4	0	0	0	0	0
5	0	0	0	0	0
6	0	0	0	0	0
7	0	0	0	0	0
8	0	0	0	0	0
9	0	0	0	0	0
10	0	0	0	0	0
11	0	0	0	0	0
12	0	0	0	0	0
13	0	0	0	0	0
14	0	0	0	0	0
15	0	0	0	0	0
16	0	0	0	0	0
17	0	0	0	0	0
18	0	0	0	0	0
19	0	0	0	0	0
20	\circ	0	0	\circ	0

* X 7 5 7 7 6 0 1 0 3 *

[BLANK PAGE]

DO NOT WRITE ON THIS PAGE



[Turn over for SECTION 2

DO NOT WRITE ON THIS PAGE



1

SECTION 2 — 110 marks Attempt ALL questions

1. $9.1\,\mathrm{m\,s^{-1}}$

An athlete takes part in a long jump competition. The athlete takes off from point P with an initial velocity of $9\cdot 1\,\mathrm{m\,s^{-1}}$ at an angle of 24° to the horizontal and lands at point Q.

- (a) Calculate:
 - (i) the vertical component of the initial velocity of the athlete;

 Space for working and answer

(ii) the horizontal component of the initial velocity of the athlete.1Space for working and answer



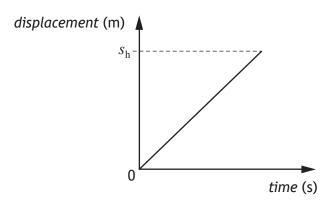
2

1. (continued)

(b) Show that the time taken for the athlete to travel from P to Q is 0.76 s. Space for working and answer

(c) Calculate the horizontal displacement $s_{\rm h}$ between points P and Q. Space for working and answer

(d) The graph shows how the horizontal displacement of the athlete varies with time for this jump when air resistance is ignored.



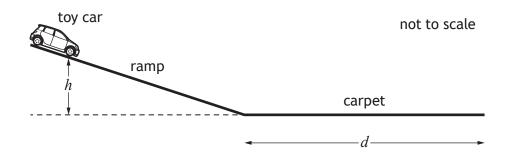
Add a line to the graph to show how the horizontal displacement of the athlete varies with time when air resistance is taken into account.

(An additional graph, if required can be found on *Page 38*)



2

2. A student uses the apparatus shown to investigate the force of friction between the wheels of a toy car and a carpet.



The toy car is released from rest, from a height h. It then travels down the ramp and along the carpet before coming to rest. The student measures the distance d that the car travels along the carpet.

The student repeats the procedure several times and records the following measurements and uncertainties.

Mass of car, $m: (0.20 \pm 0.01) \text{ kg}$

Height, $h: (0.40 \pm 0.005) \,\mathrm{m}$

Distance, $d: 1.31 \,\text{m} \qquad 1.40 \,\text{m} \qquad 1.38 \,\text{m} \qquad 1.41 \,\text{m} \qquad 1.35 \,\text{m}$

(a) (i) Calculate the mean distance *d* travelled by the car. 1

Space for working and answer

(ii) Calculate the approximate random uncertainty in this value. 2

Space for working and answer



2. (continued)

(b) Determine which of the quantities; mass m, height h or mean distance d, has the largest percentage uncertainty.

You must justify your answer by calculation.

4

Space for working and answer

(c) (i) Calculate the potential energy of the toy car at height h. An uncertainty in this value is not required.

3

Space for working and answer



MARKS DO NOT WRITE IN THIS MARGIN

2. (c) (continued)

(ii) Calculate the average force of friction acting between the toy car and carpet, as the car comes to rest.

An uncertainty in this value is not required.

3

Space for working and answer

(iii) State one assumption you have made in (c) (ii).

1



[Turn over for next question

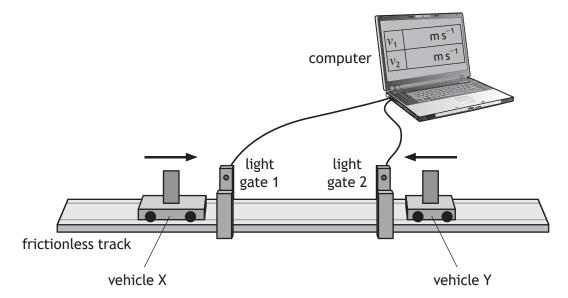
DO NOT WRITE ON THIS PAGE



1

WRITE IN THIS MARGIN

3. The following apparatus is set up to investigate the law of conservation of linear momentum.



In one experiment, vehicle X is travelling to the right along the track and vehicle Y is travelling to the left along the track.

The vehicles collide and stick together.

The computer displays the speeds of each vehicle before the collision.

The following data are recorded:

Mass of vehicle X = 0.85 kg

Mass of vehicle Y = 0.25 kg

Speed of vehicle X before the collision = $0.55 \,\mathrm{m\,s^{-1}}$

Speed of vehicle Y before the collision = $0.30 \,\mathrm{m\,s^{-1}}$

- (a) State the law of conservation of linear momentum.
- (b) Calculate the velocity of the vehicles immediately after the collision.3 Space for working and answer

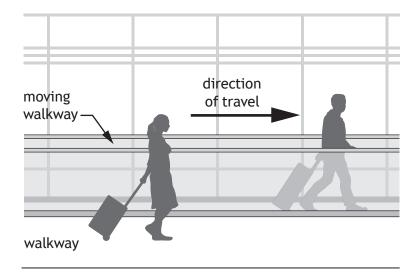


MARKS DO NOT WRITE IN THIS MARGIN 3. (continued) (c) Show by calculation that the collision is inelastic. 4 Space for working and answer



- 4. Two physics students are in an airport building on their way to visit CERN.
 - (a) The first student steps onto a moving walkway, which is travelling at $0.83\,\mathrm{m\,s^{-1}}$ relative to the building. This student walks along the walkway at a speed of $1.20\,\mathrm{m\,s^{-1}}$ relative to the walkway.

The second student walks alongside the walkway at a speed of $1.80 \,\mathrm{m\,s^{-1}}$ relative to the building.



Determine the speed of the first student relative to the second student. **2** *Space for working and answer*



MARKS DO NOT WRITE IN

DO NOT WRITE IN THIS MARGIN

4. (continued)

- (b) On the plane, the students discuss the possibility of travelling at relativistic speeds.
 - (i) The students consider the plane travelling at 0.8c relative to a stationary observer. The plane emits a beam of light towards the observer.

State the speed of the emitted light as measured by the observer. Justify your answer.

2

(ii) According to the manufacturer, the length of the plane is 71 m.

Calculate the length of the plane travelling at 0.8c as measured by the stationary observer.

3

Space for working and answer

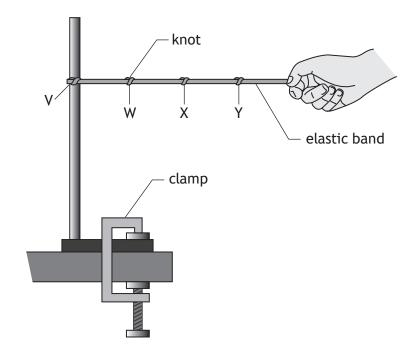
(iii) One of the students states that the clocks on board the plane will run slower when the plane is travelling at relativistic speeds.

Explain whether or not this statement is correct.

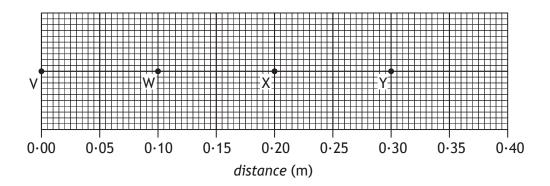
1



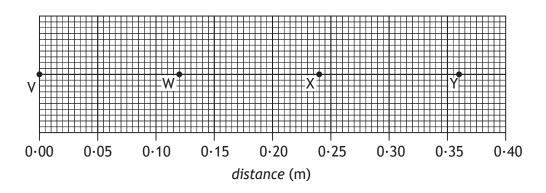
5. (a) A student is using an elastic band to model the expansion of the Universe.



One end of the band is fixed in a clamp stand at V. Knots are tied in the band to represent galaxies. The knots are at regular intervals of $0.10\,\text{m}$, at points W, X and Y as shown.



The other end of the elastic band is pulled slowly for 2.5 seconds, so that the band stretches. The knots are now in the positions shown below.





5. (a) (continued)

(i) Complete the table to show the average speeds of the knots X and Y. 2

Knot	Average speed (m s ⁻¹)
W	0.008
Х	
Y	

Space for working

(ii) Explain why this model is a good simulation of the expansion of the Universe.

[Turn over

1



3

5. (continued)

(b) When viewed from the Earth, the continuous emission spectrum from the Sun has a number of dark lines. One of these lines is at a wavelength of 656 nm.



In the spectrum of light from a distant galaxy, the corresponding dark line is observed at 667 nm.

Calculate the redshift of the light from the distant galaxy.

Space for working and answer



MARKS	DO NOT WRITE IN
	THIS
	MARGIN

6. A website states "Atoms are like tiny solar systems with electrons orbiting a nucleus like the planets orbit the Sun".

Use your knowledge of physics to comment on this statement.

3

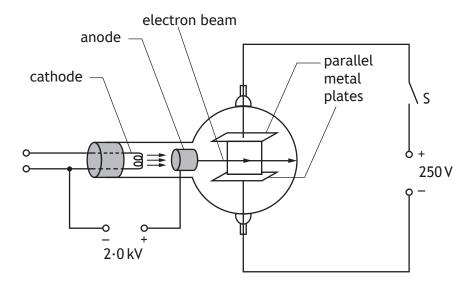


3

4

WRITE IN THIS MARGIN

7. An experiment is set up to investigate the behaviour of electrons in electric fields.



(a) Electrons are accelerated from rest between the cathode and the anode by a potential difference of $2.0 \, \text{kV}$.

Calculate the kinetic energy gained by each electron as it reaches the anode.

Space for working and answer

(b) The electrons then pass between the two parallel metal plates.

The electron beam current is $8.0 \, \text{mA}$.

Determine the number of electrons passing between the metal plates in one minute.

Space for working and answer

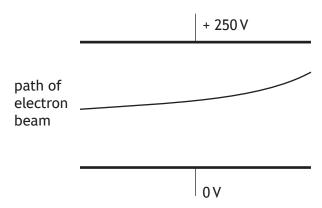


7. (continued)

(c) The switch S is now closed.

The potential difference between the metal plates is 250 V.

The path of the electron beam between the metal plates is shown.



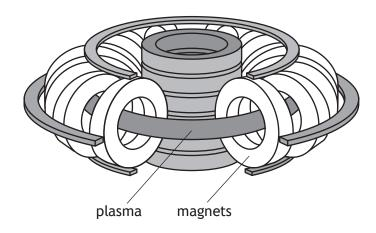
Complete the diagram to show the electric field pattern between the two metal plates.

(An additional diagram, if required, can be found on Page 38.)

[Turn over



The diagram shows part of an experimental fusion reactor.



The following statement represents a reaction that takes place inside the reactor.

$${}_{1}^{2}H + {}_{1}^{3}H \rightarrow {}_{2}^{4}He + {}_{0}^{1}n$$

The masses of the particles involved in the reaction are shown in the table.

Particle	Mass (kg)	
² ₁ H	3⋅3436 × 10 ⁻²⁷	
3 ₁ H	5·0083 × 10 ⁻²⁷	
⁴ ₂ He	6·6465 × 10 ^{−27}	
¹ ₀ n	1·6749 × 10 ⁻²⁷	

(a) Explain why energy is released in this reaction.

1

(b) Calculate the energy released in this reaction. Space for working and answer




1

8. (continued)

(c) Magnetic fields are used to contain the plasma inside the fusion reactor.Explain why it is necessary to use a magnetic field to contain the plasma.

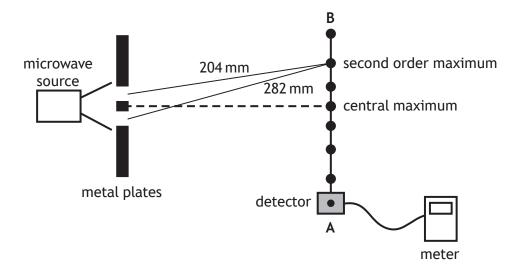
(d) The plasma consists of charged particles. A positively charged particle enters a region of the magnetic field as shown.



Determine the direction of the force exerted by the magnetic field on the positively charged particle as it enters the field.



A student carries out an experiment to measure the wavelength of microwave radiation. Microwaves pass through two gaps between metal plates as shown.



As the detector is moved from A to B, a series of maxima and minima are detected.

(a) The microwaves passing through the gaps are coherent. State what is meant by the term coherent.

1

1

(b) Explain, in terms of waves, how a maximum is produced.

(c) The measurements of the distance from each gap to the second order maximum are shown in the diagram above.

Calculate the wavelength of the microwaves.

3

Space for working and answer



9. (continued)

(d) The distance separating the two gaps is now increased.

State what happens to the path difference to the second order maximum.

Justify your answer.

2

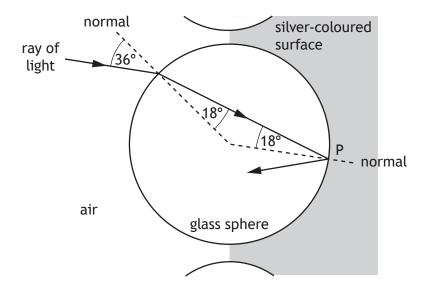


10. Retroflective materials reflect light to enhance the visibility of clothing.



One type of retroflective material is made from small glass spheres partially embedded in a silver-coloured surface that reflects light.

A ray of monochromatic light follows the path shown as it enters one of the glass spheres.



(a) Calculate the refractive index of the glass for this light. Space for working and answer



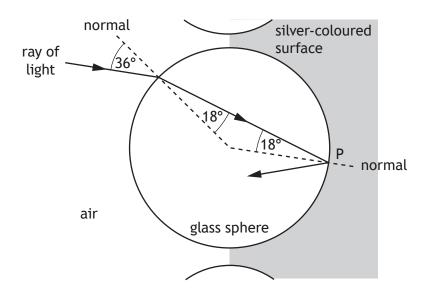
(b) Calculate the critical angle for this light in the glass. Space for working and answer

3

(c) The light is reflected at point P.

Complete the diagram below to show the path of the ray as it passes through the sphere and emerges into the air.

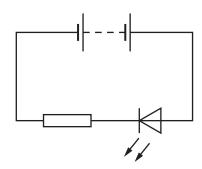
1



(An additional diagram, if required, can be found on *Page 38*.)



11. A student is describing how the following circuit works.



The student states:

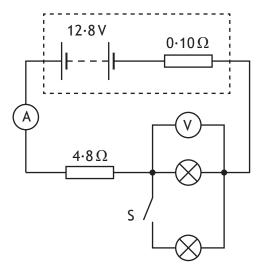
"The electricity comes out of the battery with energy and flows through the resistor using up some of the energy, it then goes through the LED and the rest of the energy is changed into light waves."

Use your knowledge of physics to comment on this statement.



12. A technician sets up a circuit as shown, using a car battery and two identical lamps.

The battery has an e.m.f. of 12.8 V and an internal resistance of 0.10Ω .



- (a) Switch S is open. The reading on the ammeter is $1.80 \, \text{A}$.
 - (i) Determine the reading on the voltmeter. Space for working and answer

(ii) Switch S is now closed.

State the effect this has on the reading on the voltmeter.

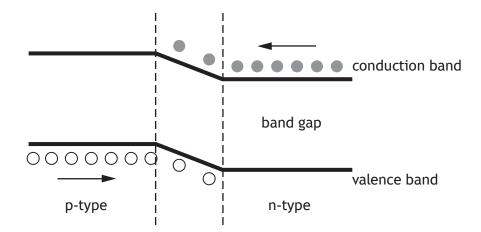
Justify your answer.



(b) Some cars use LEDs in place of filament lamps.

An LED is made from semiconductor material that has been doped with impurities to create a p-n junction.

The diagram represents the band structure of an LED.



(i) A voltage is applied across an LED so that it is forward biased and emits light.

Using band theory, explain how the LED emits light.



12. (b) (continued)

1

MARKS DO NOT WRITE IN THIS MARGIN

(ii) The energy gap between the valence band and conduction band is known as the band gap.

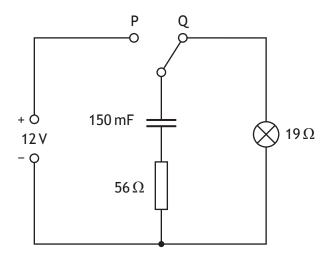
The band gap for the LED is $3{\cdot}03\times10^{-19}\,J$

Calculate the wavelength of the light emitted by the LED. 4 Space for working and answer

Determine the colour of the light emitted by the LED. (B)



13. A technician sets up a circuit as shown.



The power supply has negligible internal resistance.

(a) The capacitor is initially uncharged.

The switch is moved to position P and the capacitor charges.

(i) State the potential difference across the capacitor when it is fully charged.

1

3

(ii) Calculate the maximum energy stored by the capacitor.

Space for working and answer

* X 7 5 7 7 6 0 1 3 2 *

13. (continued)

MARKS DO NOT WRITE IN THIS MARGIN

(b) The switch is now moved back to position Q. Determine the maximum discharge current in the circuit. Space for working and answer

3

(c) The technician replaces the 150 mF capacitor with a capacitor of capacitance 47 mF.

The switch is moved to position P and the capacitor is fully charged.

The switch is now moved to position Q.

State the effect that this change has on the time the lamp stays lit.

You must justify your answer.

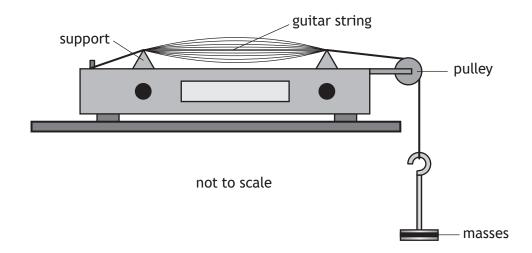
2

[Turn over for next question



A student investigates the factors affecting the frequency of sound produced by a vibrating guitar string.

The guitar string is stretched over two supports and is made to vibrate as shown.



The frequency *f* of the sound produced by the vibrating string is given by the relationship

$$f = \frac{1}{2L} \sqrt{\frac{T}{\mu}}$$

T is the tension in the string where

L is the distance between the supports

 μ is the mass per unit length of the string.

(a) The tension in the string is 49.0 N and the mass per unit length of the string is $4.00 \times 10^{-4} \,\mathrm{kg} \,\mathrm{m}^{-1}$.

The distance between the supports is $0.550 \,\mathrm{m}$.

Calculate the frequency *f* of the sound produced.

Space for working and answer



3

14. (continued)

(b) The guitar string in part (a) is replaced by a different guitar string.

A student varies the tension T and measures the frequency f of the sound produced by the new guitar string.

The student records the following information.


<i>T</i> (N)	\sqrt{T} (N ^{1/2})	f (Hz)
10	3.2	162
15	3.9	190
20	4.5	220
25	5.0	254
30	5.5	273

(i) Using the square-ruled paper on Page 36, draw a graph of f against \sqrt{T}


(ii) Use your graph to determine the frequency of the sound produced when the tension in the guitar string is 22 N.

[END OF QUESTION PAPER]



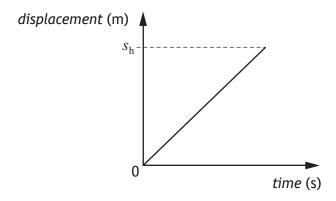




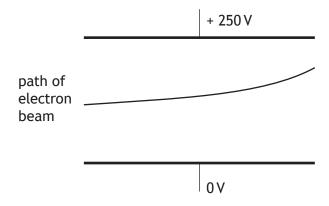




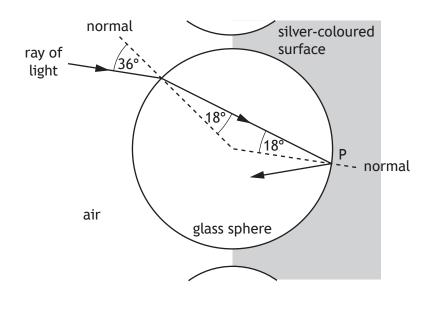
Question 1 (d)



Question 7 (c)



Question 10 (c)



MARKS DO NOT WRITE IN THIS MARGIN ADDITIONAL SPACE FOR ANSWERS AND ROUGH WORK

ADDITIONAL SPACE FOR ANSWERS AND ROUGH WORK

ACKNOWLEDGEMENT

Section 2 Question 10 – Image of Reflective Safety Jacket, taken from http://www.tradeget.com/listing/sri-balaji-associates/product-services-detail-62668/18652/1/1).

SQA has made every effort to trace the owners of copyright materials reproduced in this question paper, and seek permissions. We will be happy to incorporate any missing acknowledgements. Please contact Janine.Anderson@sqa.org.uk.

